Moove

M - 734





www.extraformsofas.com



Moove

This "puzzle" represents a modular system which can be used as a sofa, anarmchair or a table. The deepened platform makes the base onto which theelements are placed. Each piece can function independently, which is whyit can be excellently adapted to any type of space, particularly offices.



Moove



High | 81 Seat high | 42 Seat depth | 60



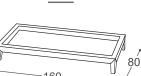




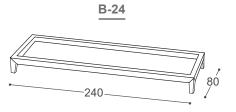
M





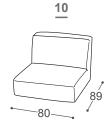


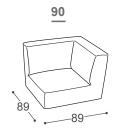
B-16

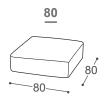


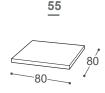


140











Product description:

Wooden frame Load-bearing parts made of dried beech, 18mm veneer, 16mm plywood, and upholstered cardboard.

Seat surface Highly elastic HR foam, 200g thermally processed batting, felt, and spring core.

Backrest Anatomically shaped foam with density RG 25, 200g thermally processed batting.

Foam with density RG 30, 200g thermally processed batting.

Oak wood feet, oiled. Alternatively, beech wood feet, stained and lacquered, available Leg frame

in 6 different colors.

Function No further functional possibilities.

Cover material Just like you can choose the composition of your upholstery suite, you can also select the

upholstery material.